# **Expanding Your Garden Safe Electric Fence Kit**

# Add fence posts and wire to your Garden Safe Kit for larger gardens

**IMPORTANT:** this guide is for adding fence posts and wire to expand an existing Garden Safe Fence Kit. For electrical connections and proper grounding procedures, refer to the instructions provided with your kit.

#### What's In The Kit?

Each Garden Safe Electric Fence Kit comes with a plug in fence charger<sup>1</sup>, a 2' long Ground Rod w/clamp, 210' of metal Fence Wire and 10 Garden Safe Fence Posts.

<sup>1</sup>The plug-in charger included with your kit can energize <u>3 miles</u> of metal wire and should be more than enough for any single garden enclosure.

#### Measure It - Then Draw It

Measure around the outside of the area you wish to protect. Record the dimensions and make a simple sketch of the area noting the dimensions of the outside edges. This sketch can be a big help when figuring out how many posts and how much wire you will need for the enclosure.

#### **How Much Fence Can I Get From 1 Kit?**

It depends on the how many rows of wire you install. While each fence post can hold 4 rows of fence wire, you may not need all four rows. While more can mean better the protection, it also decreases the amount of fence you can get from one Garden Safe Kit.

Here are the longest runs of energized fence you can make with 1 kit. This is with fence posts spaced 10' apart or less.

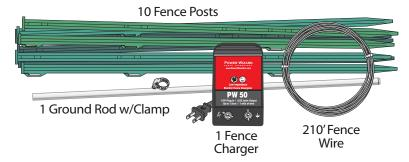
100' of fence with 2 rows of wire<sup>2</sup> 66' of fence with 3 rows of wire 50' of fence with 4 rows of wire

#### To Order More Posts / Wire

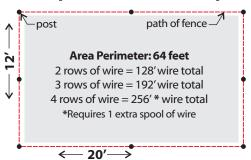
Nixalite offers additional posts and wire as accessories. They can be ordered on our website or you can call and order them over the phone. Here are the item numbers;

**#ST Posts** - 6 pack of fence posts **#ST GP Wire** - 207' spool of wire

#### What's In One Garden Safe Kit?



## A Simple Sketch Can Help You!



A simple dimensioned sketch can help you determine fence post and fence wire quantities.

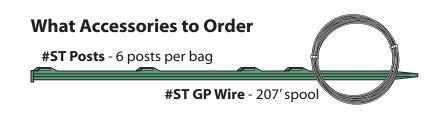
This example shows 8 posts around the edges. One Garden Safe Kit can do a 2 or 3 wire fence as shown. A 4 wire fence would need 1 additional spool of fence wire (#ST GP WIRE).

### **How Many Wires to Install?**

Never use less than 2 rows of wire. Use all 4 rows for larger animals or where wildlife pressure is heavy.



If using just 2 or 3 runs of wire, keep the animal size in mind. To deter smaller animals use the lower wire holders on the posts. Use the higher holders for larger animals. If you are not sure install all 4 wire rows for max protection. To join wires, simply twist them together.





Phone: 800.624.1189 or 309.755.8771

Fax: 800.624.1196 or 309.755.0077

Email: birdcontrol@nixalite.com

Web: www.nixalite.com

<sup>&</sup>lt;sup>2</sup> Never use less than 2 wires for your fence.